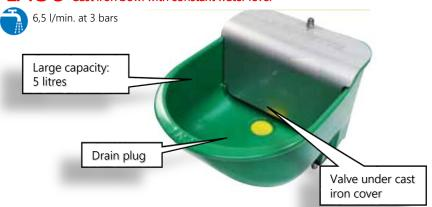
## **NORMANDIE STABULATION**




### LAC 5 - LAC 55 WATERERS

### LAC 5 Cast iron bowl with constant water level

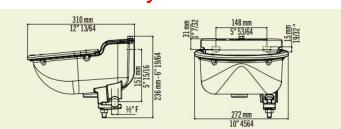


Connection to horizontal  $\frac{34}{7}$  (20x27) tube below. Connection to vertical  $\frac{1}{2}$  (15 x 21 mm) tube below possible (using accessory brass fitting 55 mm)

### LAC 55 Double cast iron bowl with constant water level



# LAC 5 assembly instructions



**Accessories** 









#### **Description**

Adjustable mounting bracket

Complete set for galvanised steel wall support to adjust the drinker height to the litter thickness.

Bowl protection frame in galvanised steel, allows corner mounting, for LAC 5.

Straight fitting 55 mm, ½" mm, for LAC 5 and LAC 55

Non-contractual

photos